De-Risking Deals

Overview & Action Steps



Sterling Concord Partners



Dealmakers at Work

Insert Date AIG Building Houston, Texas

Introduction of Sterling Concord Partners

Sterling Concord Partners is a Boutique Investment Bank

- $\sqrt{}$ Mergers & Acquisitions
- ✓ Mid-Market Focused, client revenues between \$25MM to \$150MM
- $\sqrt{}$ Multi-Industry Coverage

Focus on Sell-Side Transactions

 ✓ Relationships with Fortune 500 and Fortune 1000 Strategic purchasers, and numerous Financial investors including Private Equity, Family Offices both domestically and internationally



Dr. Philip Stephanou Mountain View, California



Mr. Justin Lurie Houston, Texas




Mr. David Lurie Houston, Texas



Mr. Detlev Simonis Houston, Texas



Justin Lurie



Author: The Profit, Concise Guide to Corporate & Management Strategy

American Petroleum Institute, Houston, (API) Board of Directors

Partner, Sterling Concord Partners

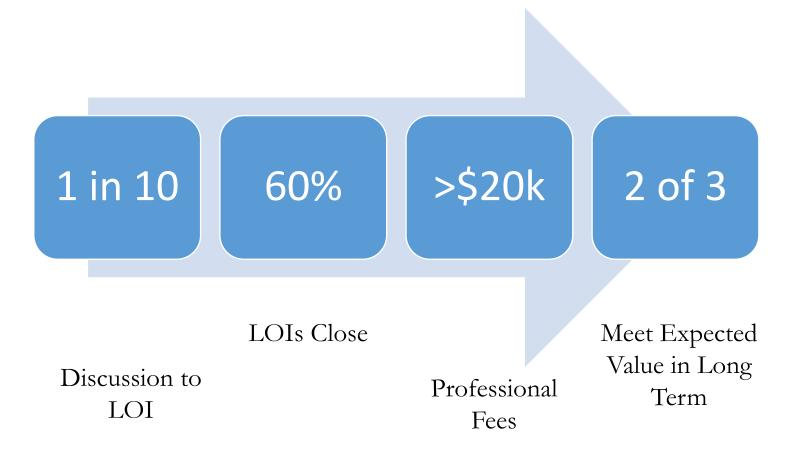
Master of International Business - University of Sydney, Australia Bachelor of Arts - University of Michigan, Ann Arbor & Richmond College, London, England



What we'll cover today:

Introduction	Rules of Thumb
	Building Blocks of M&A Preparation
Business Process & Fundamentals Risk	Risks for Buyers
	Is the Business Effective Without You?
	Management Holds Key to Value
	What is Hiding on the Balance Sheet?
Significantly De-Risk	Audits Eliminate Risk & Winning Math
	Projecting Reality
Quantitative Market Analysis	Transaction Time to Close
	Deals by Sector
	Cash Flow Multiples
	Middle Market Deal Flow







"We're Not For Sale"

The building blocks of M&A Preparation





Sterling Concord Partners www.SterlingConcord.com

What are some of the RISKs for Buyers?

Factual statements

Errors & Omissions

Business Continuity

Integration



Is the Business Process Effective without You?

What is the Buyer really purchasing?

Are the written procedures effective?

Will the key customers remain?

How will employees and customers be effected by your exit?

Employee agreements, benefits, political hierarchy Preferred customers, written customer contracts, relationships



The Management Holds the Key to Value

Does management make independent and correct decisions?

Are they empowered to do so?

The more the current owner is involved, the less the company is worth



What is Hiding on the Balance Sheet?

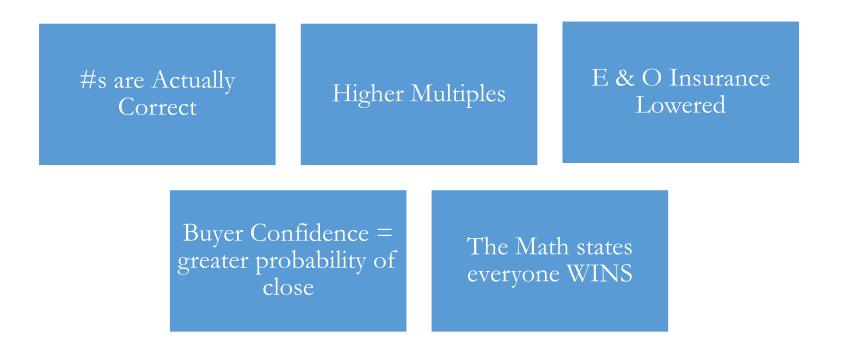
Eliminate the Ugly Unreconciled balances Uncollectable receivables or excessive write-offs

Liabilities: lawsuits, problematic leases, underfunded retirement plan, etc.

Annual audits?



Audits Eliminate Risk





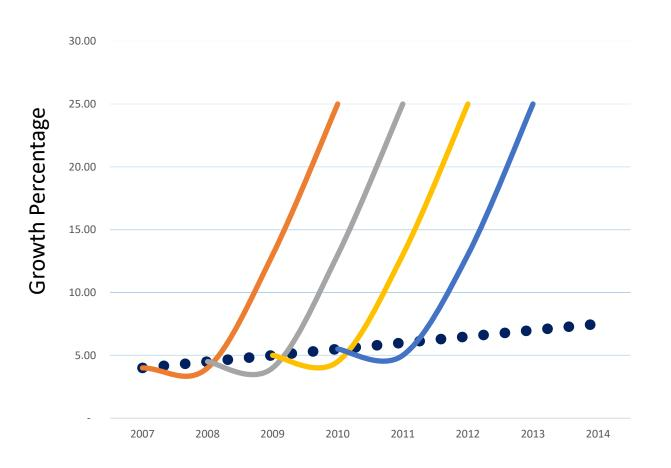
Sterling Concord Partners www.SterlingConcord.com

Reducing Risk: Winning Math

- Bob has a \$30MM revenue business. He is not planning on retiring or selling
- Bob is uninterested in Auditing.
- In 5 years, Bob decides he wants to step down and begin next chapter of his life
- Here is the plausible transaction WITHOUT auditing:
 - Assuming 10% EBITDA, and a 5 multiple (3MM * 5 = 15MM transaction price)
- With auditing: 6 multiple is likely (assuming 5.5 for the example)
 - Transaction: \$3MM * 5.5 = \$16.5MM
 - Auditing cost: \$30k * 5 years = \$150k
 - Net difference: [(\$16.5MM \$150k) \$15MM] = **\$1.35MM** net advantage



Actual vs Projected Performance



- Hockey Stick Wishful Thinking
- 15% of companies re-review their projections
- What is your 'batting average'?
- How can you trust future performance if projections are meaningless?
- Poor display of management skills & strategy



Sterling Concord Partners www.SterlingConcord.com

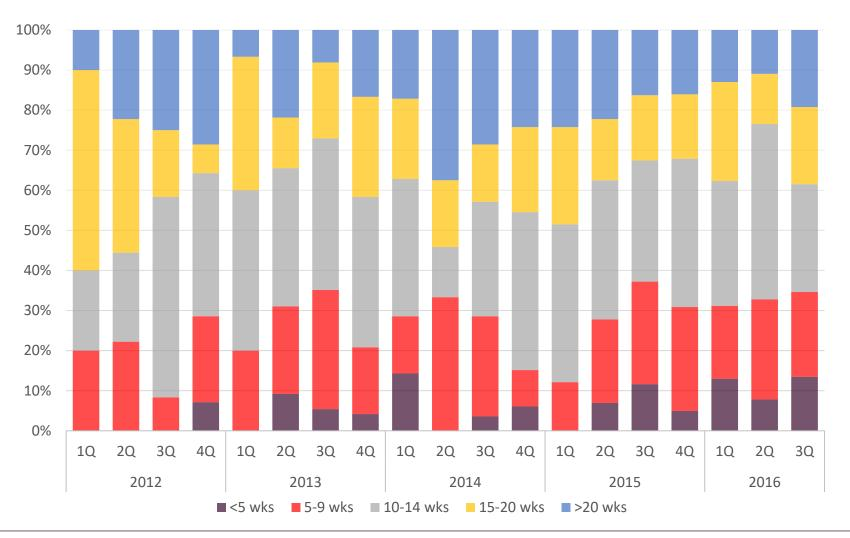
What we'll cover today:

	Rules of Thumb
Introduction	Building Blocks of M&A Preparation
Business Process & Fundamentals Risk	
	Is the Business Effective Without You?
	Management Holds Key to Value
	What is Hiding on the Balance Sheet?
Significantly De-Risk	Audits Eliminate Risk & Winning Math
	Projecting Reality
Quantitative Market Analysis	Transaction Time to Close
	Deals by Sector
	Cash Flow Multiples
	Middle Market Deal Flow



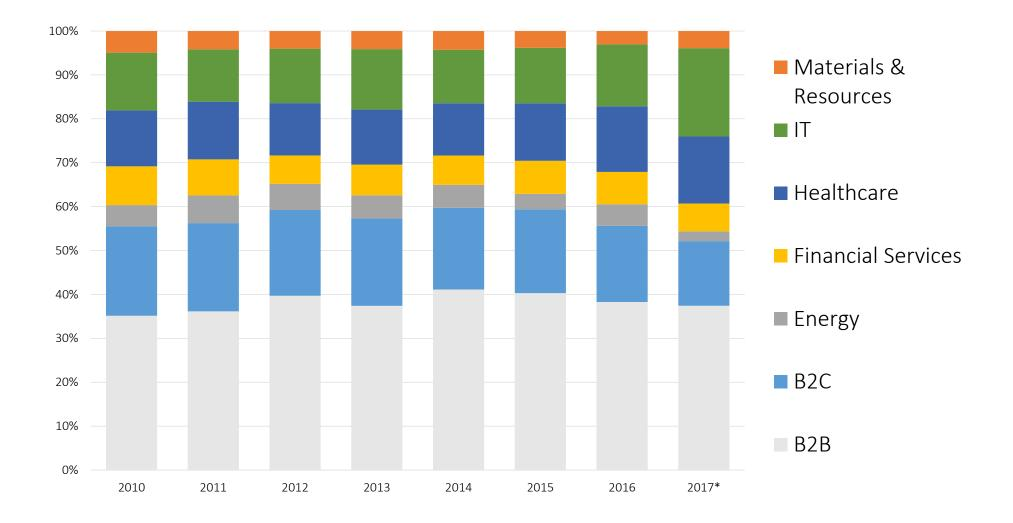
Deal Data: Transaction Time

Transaction Time – Weeks to Close





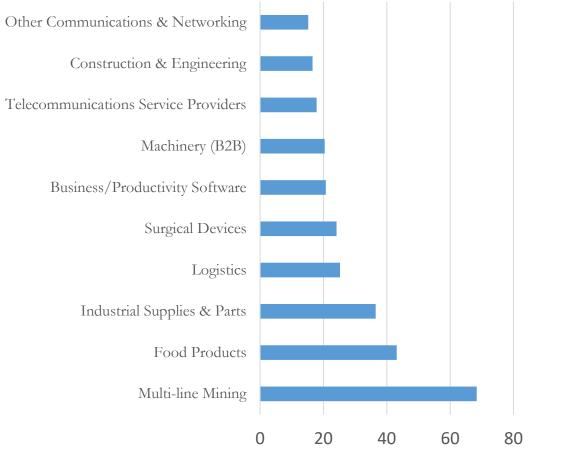
Sterling Concord Partners www.SterlingConcord.com



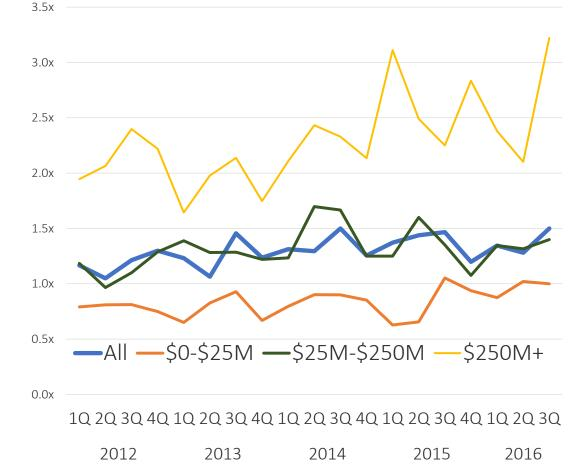


Sterling Concord Partners www.SterlingConcord.com

Top 10 Deal Size to Cash Flow Median Multiples, 2013 to 2017



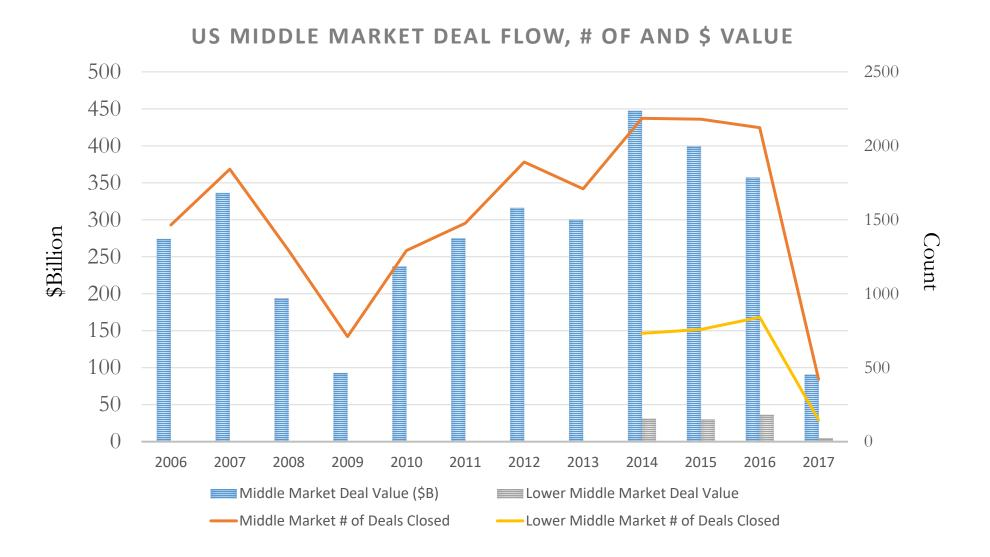
Median Revenue Multiples by Transaction Size Bucket





Sterling Concord Partners www.SterlingConcord.com

53 Confidential & Not to be Distributed







Justin Lurie JLL@SterlingConcord.com 832.777.1168

Thank You for Listening

2 CPE credit hours Texas State Board of Public Accountancy, CPE Sponsor #010379



Sterling Concord Partners www.SterlingConcord.com

55 Confidential & Not to be Distributed